
PUBLIC HEALTH BULLETIN-PAKISTAN

Vol. A OJUB ANNOCH IS May 200 400 100 2024 **Integrated Disease Surveillance** & Response (IDSR) Report

Center of Disease Control National Institute of Health, Islamabad A KISTAN

http:/www.phb.nih.org.pk/

Integrated Disease Surveillance & Response (IDSR) Weekly Public Health Bulletin is your go-to resource for disease trends, outbreak alerts, and crucial public health information. By reading and sharing this bulletin, you can help increase awareness and promote preventive measures within your community.



Ongoing Events

Field Reports



Public Health Bulletin - Pakistan, Week 17, 2024

OverviewThe latest Public Health Bulletin serves as a comprehensive resource for
both healthcare professionals and the public alike, promoting proactive measures
towards a healthier Pakistan. This report transcends a simple list of illnesses by
offering a detailed analysis of prevalent diseases and tracking trends in critical
areas like tuberculosis and dog bites. This granular data empowers stakeholders
to tailor preventive interventions and address emerging public health concerns.

Furthermore, the Bulletin functions as an early warning system, enabling proactive investigations into potential outbreaks of concerning diseases such as Acute Flaccid Paralysis and Brucellosis. This swift response is instrumental in containing the spread of these illnesses and protecting public health.

Beyond presenting valuable data, the Bulletin delves deeper by providing dedicated reports on recent outbreaks of measles and suspected dengue fever. Additionally, it offers insightful perspectives on Landmark Initiative by Punjab: Free Home Delivery of Medicine for Improved Public Health" and an editor's commentary titled "Immunization and its Triumphant Role in Pakistan."

The "Knowledge Hub" section further empowers individuals by equipping them with the knowledge necessary to protect themselves. This week, the hub features an informative article titled "Combating Leprosy Through Awareness."

By staying informed through the Public Health Bulletin and translating its insights into action, we can collectively work towards building a healthier Pakistan. This essential tool empowers all stakeholders to play a vital role in safeguarding the nation's health and well-being.

> Sincerely, The Chief Editor











- During week 17, the most frequently reported cases were of Acute Diarrhea (Non-Cholera) followed by Malaria, B. Diarrhea, ILI, ALRI <5 years, TB, Typhoid, VH (B, C & D), dog bite and SARI.
- Twenty-two cases of AFP reported from KP, ten from Sindh, four from Balochistan and two each from AJK and GB. All are suspected cases and need field verification.
- Seven suspected cases of HIV/ AIDS reported from Sindh and four from KP. Field investigation required to verify the cases.
- Seven cases of Brucellosis reported from KP, six from Balochistan and one from Sindh. These are suspected cases and require field verification.
- Six suspected cases of Leprosy reported from KP. Field investigation required to verify the cases.
- There is an increasing trend observed for Acute Diarrhea (Non-Cholera), Malaria and B. Diarrhea while almost a same trend observed for ALRI <5 years, TB, Typhoid, VH (B, C & D), dog bite and SARI cases this

IDSR compliance attributes

- The national compliance rate for IDSR reporting in 149 implemented districts is 78%
- Gilgit Baltistan and AJK are the top reporting regions with a compliance rate of 99%, followed by Sindh 95% and Balochistan 72%
- The lowest compliance rate was observed in ICT.

Region	Expected Reports	Received Reports	Compliance (%)
Khyber Pakhtunkhwa	2740	1670	61
Azad Jammu Kashmir	382	379	99
Islamabad Capital Territory	35	18	51
Balochistan	1220	881	72
Gilgit Baltistan	374	371	99
Sindh	2086	1982	95
National	6837	5301	78







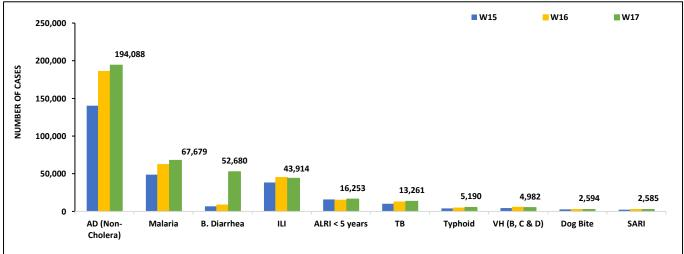




Diseases	AJK	Balochistan	GB	ICT	КР	Punjab	Sindh	Total
AD (Non-Cholera)	1,828	7,526	756	376	22,439	110,445	50,718	194,088
Malaria	2	4,501	0	3	5,002	3,953	54,218	67,679
B.Diarrhea	82	1,620	52	2	1,023	1,744	48,157	52,680
ILI	2,568	7,584	411	1,141	5,528	41	26,641	43,914
ALRI < 5 years	1,253	1,615	684	7	2,068	2	10,624	16,253
TB	60	75	60	2	430	3	12,631	13,261
Typhoid	36	702	45	1	640	1,993	1,773	5,190
VH (B, C & D)	14	58	0	0	163	0	4,747	4,982
Dog Bite	100	90	0	0	339	0	2,065	2,594
SARI	284	724	286	0	1,141	0	150	2,585
Measles	23	35	15	0	370	0	231	674
AVH (A&E)	51	12	2	0	172	0	430	667
AWD (S. Cholera)	46	317	61	0	96	0	1	521
CL	1	65	0	0	374	0	5	445
Mumps	11	47	2	2	70	0	278	410
Chickenpox/Varicella	4	13	1	1	47	55	100	221
Dengue	0	28	0	0	14	0	115	157
Pertussis	0	71	2	0	27	0	0	100
Gonorrhea	0	46	0	0	18	0	12	76
AFP	2	4	2	0	22	0	10	40
Meningitis	6	1	0	0	1	0	14	22
Brucellosis	0	6	0	0	7	0	1	14
HIV/AIDS	0	0	0	0	4	0	7	11
Syphilis	0	2	0	0	0	0	9	11
Diphtheria (Probable)	0	3	0	0	7	0	0	10
Leprosy	0	0	0	0	6	0	0	6
Rubella (CRS)	0	0	0	0	0	0	5	5
NT	1	0	0	0	3	0	0	4
VL	0	2	0	0	0	0	0	2

Table 1: Province/Area wise distribution of most frequently reported suspected cases during week 17, Pakistan.













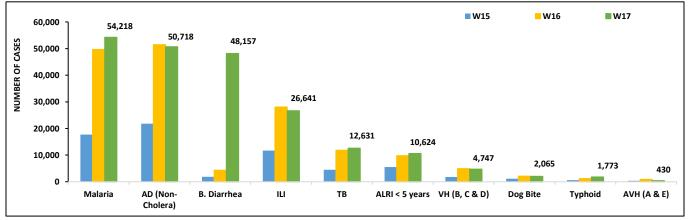


- Malaria cases were maximum followed by AD (Non-Cholera), B. Diarrhea, ILI, TB, ALRI<5 Years, VH (B, C, D), dog bite, Typhoid and AVH (A & E).
- Sindh
- Malaria cases are mostly from Larkana, Khairpur and Dadu whereas AD (Non-Cholera) cases are from Khairpur, Badin and Dadu.
- Seven suspected cases of HIV/ AIDS and Ten cases of AFP reported from Sindh. All are suspected cases and need field verification.
 There is an increasing trend observed for Malaria, B. Diarrhea, TB, ALRI<5 Years and Typhoid cases while a decreasing trend observed for AD (Non-Cholera), ILI, VH (B, C, D) and AVH (A & E) cases this week.

Districts	Malaria	AD (Non- Cholera)	B. Diarrhea	ILI	тв	ALRI < 5 years	VH (B, C & D)	Dog Bite	Typhoid	AVH(A&E)
Badin	3656	3791	238	422	907	641	211	76	717	8
Dadu	4206	3566	596	387	517	810	72	175	127	7
Ghotki	939	1191	141	0	250	421	320	221	0	27
Hyderabad	228	1617	5	2149	177	162	25	0	11	0
Jacobabad	741	937	119	334	153	317	118	48	44	0
Jamshoro	1670	2099	67	97	437	192	59	5	22	5
Kamber	4011	1826	44294	0	908	391	214	170	39	0
Karachi Central	92	1324	15	1624	418	83	159	0	49	0
Karachi East	45	529	18	227	16	16	1	9	3	0
Karachi Keamari	4	313	2	135	0	9	0	0	1	6
Karachi Korangi	50	269	2	46	1	2	0	0	1	0
Karachi Malir	217	1833	64	3591	126	378	77	56	34	7
Karachi South	40	107	0	15	0	0	0	0	0	0
Karachi West	124	1015	50	2012	159	152	96	116	33	27
Kashmore	1537	654	61	823	303	155	45	194	12	0
Khairpur	4694	3996	485	4569	1104	1059	238	126	297	1
Larkana	6234	2623	447	4	1166	725	184	0	5	0
Matiari	1477	2688	120	0	611	475	296	28	8	5
Mirpurkhas	2634	2946	201	3294	758	566	261	62	26	8
Naushero Feroze	866	642	63	759	313	137	63	94	47	0
Sanghar	3455	1470	36	5	1268	496	875	94	22	2
Shaheed Benazirabad	1625	2586	136	0	384	423	127	146	175	0
Shikarpur	2241	1334	201	0	169	152	699	253	3	0
Sujawal	1633	934	55	0	138	123	60	35	5	60
Sukkur	1822	1686	193	1519	515	351	74	26	3	1
Tando Allahyar	1553	1745	183	821	540	286	184	48	9	5
Tando Muhammad Khan	1836	1386	80	0	408	191	14	0	3	0
Tharparkar	2636	1954	144	1865	448	1033	60	5	41	32
Thatta	2181	2023	89	1943	65	411	149	78	23	222
Umerkot	1771	1634	52	0	372	467	66	0	13	7
Total	54,218	50,718	48,157	26,641	12,631	10,624	4,747	2,065	1,773	430

Table 2: District wise distribution of most frequently reported suspected cases during week 17, Sindh

Figure 2: Most frequently reported suspected cases during week 17 Sindh













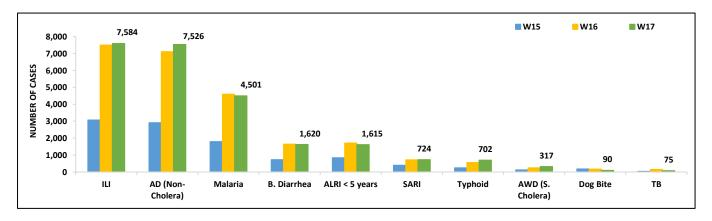
Balochistan

- ILI, AD (Non-Cholera), Malaria, B. Diarrhea, ALRI <5 years, SARI, Typhoid, AWD (S. Cholera), dog bite and TB cases were the most frequently reported diseases from Balochistan province.
- ILI cases are mostly reported from Gwadar, Quetta and Sibi while AD (Non-Cholera) cases are mostly reported from Jhal Magsi, Gwadar and Usta Muhammad.
- ILI, AD (Non-Cholera), Typhoid and AWD (S. Cholera) cases showed an increasing trend while Malaria, ALRI <5 years, dog bite and TB cases showed a decreasing trend this week.

Table 3: District wise distribution of most frequently reported suspected cases during week 17, Balochistan

Districts	ILI	AD Non- Cholera)	Malaria	B. Diarrhea	ALRI < 5 years	SARI	Typhoid	AWD (S.Cholera)	Dog Bite	тв
Awaran	71	16	78	22	3	4	6	19	0	0
Barkhan	111	128	57	6	35	4	58	27	13	5
Chagai	306	212	50	73	0	1	17	17	1	0
Chaman	241	97	10	74	3	27	52	24	0	1
Dera Bugti	52	55	126	42	52	47	23	0	1	0
Gwadar	1,107	719	94	82	16	0	36	0	0	1
Harnai	14	79	61	67	159	0	3	10	3	2
Hub	91	300	240	42	8	0	4	1	23	4
Jaffarabad	124	258	278	57	49	22	7	0	3	0
Jhal Magsi	174	1,350	483	13	22	4	14	15	16	12
Kachhi (Bolan)	52	149	133	49	18	79	58	21	0	0
Kalat	6	25	24	14	20	0	27	0	0	0
Kech (Turbat)	541	212	132	40	13	1	1	NR	NR	NR
Kharan	401	206	75	68	0	0	19	2	0	0
Khuzdar	114	86	101	47	11	8	9	0	1	0
Killa Saifullah	3	123	162	58	138	15	19	1	0	0
Kohlu	425	227	115	135	31	103	32	21	0	0
Lasbella	128	337	407	19	105	4	6	0	11	2
Loralai	341	168	42	44	41	117	19	0	0	0
Mastung	218	152	60	51	64	15	22	8	0	3
Naseerabad	15	370	208	9	25	2	47	0	4	4
Nushki	23	136	14	58	0	14	0	3	0	0
Panjgur	65	248	200	69	125	8	14	58	0	2
Pishin	276	111	13	53	23	2	8	0	2	1
Quetta	990	351	9	78	14	19	14	12	0	0
Sherani	48	14	2	20	1	8	5	0	0	0
Sibi	628	265	310	44	56	61	46	45	3	2
Sohbat pur	8	286	417	84	194	21	45	7	3	6
Surab	154	40	35	0	0	0	31	0	0	0
Usta Muhammad	192	453	429	34	114	25	10	0	6	2
Washuk	136	83	27	44	0	0	1	0	0	0
Zhob	210	121	57	47	248	69	16	3	0	28
Ziarat	319	149	52	77	27	44	33	23	0	0
Total	7,584	7,526	4,501	1,620	1,615	724	702	317	90	75

Figure 3: Most frequently reported suspected cases during week 17, Balochistan













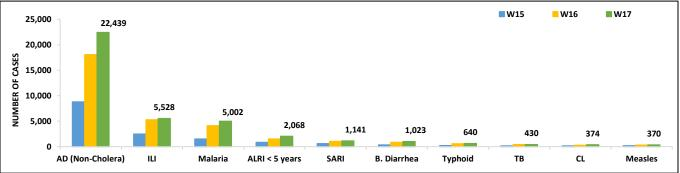
Khyber Pakhtunkhwa

- Cases of AD (Non-Cholera) were maximum followed by ILI, Malaria, ALRI<5 Years, SARI, B. Diarrhea, Typhoid, TB, CL and Measles cases.
- AD (Non-Cholera), ILI, Malaria, ALRI<5 Years, SARI, B. Diarrhea, Typhoid, CL and Measles cases showed an increasing trend this week.
- Twenty-two cases of AFP reported from KP. All are suspected cases and need field verification.
- Seven cases of Brucellosis and Four suspected cases of HIV/ AIDS reported from KP. Field investigation required to verify the cases

Districts	AD (Non- Cholera)	ш	Malaria	ALRI <5 Years	SARI	B. Diarrhea	Typhoid	ТВ	CL	Measles
Abbottabad	532	57	0	22	26	7	14	18	0	12
Bajaur	205	34	88	3	15	18	0	0	0	5
Bannu	919	4	1569	15	21	33	80	16	0	17
Battagram	50	106	0	0	0	0	0	0	0	0
Buner	438	0	205	0	0	5	6	4	0	0
Charsadda	785	645	486	121	6	27	19	1	0	0
Chitral Lower	243	30	9	32	24	19	15	8	2	2
Chitral Upper	103	6	1	5	8	6	10	2	0	1
D.I. Khan	2098	0	198	3	13	23	0	31	9	74
Dir Lower	936	5	375	144	0	77	52	18	1	19
Dir Upper	383	74	3	15	0	6	42	24	4	1
Hangu	203	342	369	38	30	6	7	2	14	2
Haripur	1231	536	12	50	28	97	28	31	0	10
Karak	283	44	140	22	0	0	7	8	79	45
Khyber	250	34	82	7	23	64	45	14	22	4
Kohat	89	73	94	7	18	0	0	0	0	0
Kohistan Lower	122	0	9	4	0	10	0	0	0	0
Kohistan Upper	290	40	0	6	0	28	24	0	0	1
Kolai Palas	91	0	3	8	12	10	1	1	0	0
L & C Kurram	15	50	0	0	0	3	0	0	0	0
Lakki Marwat	803	40	171	9	0	29	8	15	3	5
Malakand	577	41	9	35	15	40	8	1	28	14
Mansehra	693	637	13	47	61	9	12	6	0	3
Mardan	528	0	11	870	0	17	0	1	0	2
Mohmand	198	56	159	4	31	21	4	4	139	3
Nowshera	1928	79	37	2	15	25	4	14	16	28
Orakzai	45	20	25	0	0	6	0	0	0	0
Peshawar	3927	615	22	37	60	219	75	32	3	45
SD Peshawar	1	0	0	0	0	0	0	0	0	0
SD Tank	21	0	48	0	0	0	0	0	0	0
Shangla	611	0	573	25	0	14	43	83	2	4
SWA	67	486	60	87	160	17	25	0	29	4
Swabi	1349	709	48	344	48	30	16	69	0	36
Swat	1725	181	12	69	13	53	0	17	0	5
Tank	504	125	80	23	0	11	88	8	18	19
Tor Ghar	76	0	63	0	19	18	3	0	5	0
Upper Kurram	120	459	28	14	495	75	4	2	0	9
Total	22,439	5,528	5,002	2,068	1,141	1,023	640	430	374	370

Table 4: District wise distribution of most frequently reported suspected cases during week 17, KP

Figure 4: Most frequently reported suspected cases during week 17, KP













ICT: The most frequently reported cases from Islamabad were ILI followed by AD (Non-Cholera) and ALRI < 5 years. ILI showed a decreasing trend while AD (Non-Cholera) showed an increasing trend in cases this week.

ICT, AJK & GB ^{AJK:} ILI cases were maximum followed by AD (Non-Cholera), ALRI <5 years, SARI, dog bite, B. Diarrhea, TB, AVH (A & E), AWD (S. Cholera) and Typhoid cases. Cases of ILI, AD (Non-Cholera), ALRI <5 years and dog bite showed an increasing trend while cases of SARI, B. Diarrhea and TB showed a decreasing trend this week.

GB: AD (Non-Cholera) cases were the most frequently reported diseases followed by ALRI <5 Years, ILI, SARI, AWD (S. Cholera), TB, B. Diarrhea and Typhoid cases. Increasing trend for AD (Non-Cholera), ALRI <5 Years, ILI, SARI, AWD (S. Cholera) and B. Diarrhea cases observed this week.

Figure 5: Week wise reported suspected cases of ILI, ICT

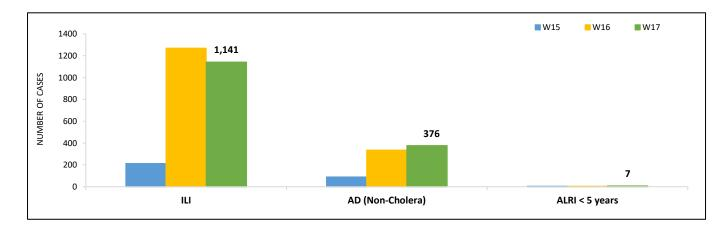
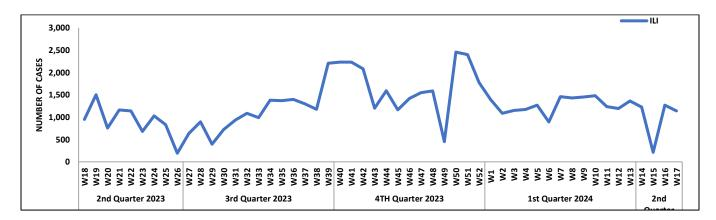
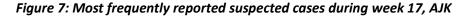
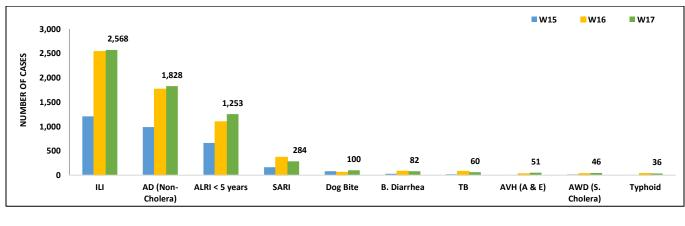


Figure 6: Week wise reported suspected cases of ILI, ICT

















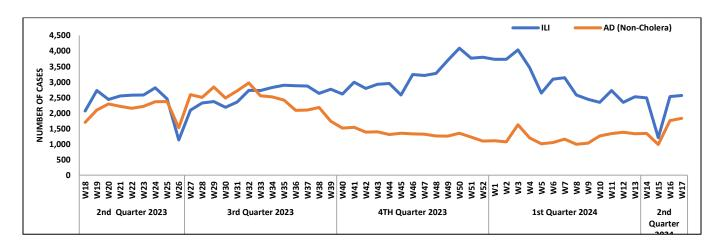


Figure 8: Week wise reported suspected cases of ILI and AD (Non-Cholera) AJK

Figure 9: Most frequent cases reported during Week 17, GB

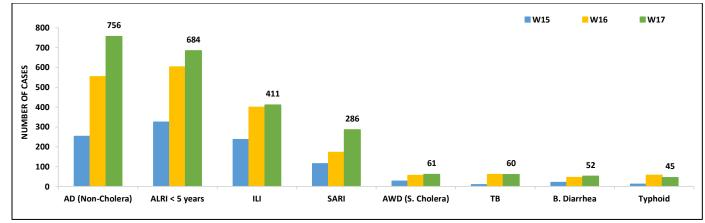
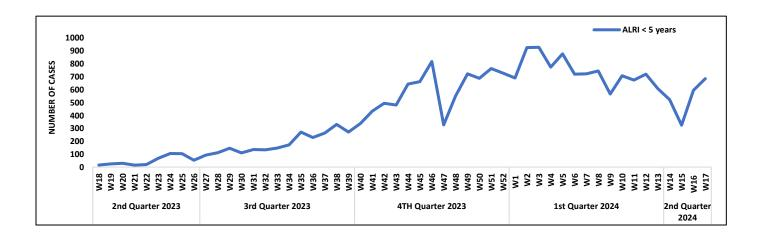


Figure 10: Week wise reported suspected cases of ALRI, GB













Punjab

• Cases of AD (Non-Cholera) were maximum followed by Malaria, Typhoid, B. Diarrhea, ILI, Chickenpox and CL. AD (Non-Cholera), Malaria, Typhoid and B. Diarrhea cases showed increasing trend this week.

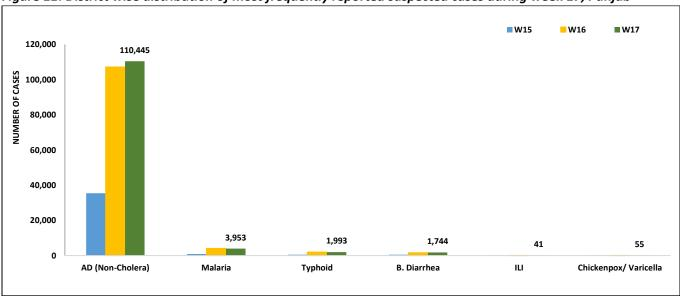


Figure 11: District wise distribution of most frequently reported suspected cases during week 17, Punjab

Table 5: Public Health Laboratories confirmed cases of IDSR Priority Diseases during Epid Week 17

	Sindh		Balochistan			КРК		ISL	GB	
Diseases	Total	Total	Total	Total	Total	Total	Total	Total	Total	Total
	Test	Positive	Test	Positive	Test	Positive	Test	Positive	Test	Positive
AWD (S. Cholera)	24	0	-	-	-	-	1	0	-	-
AD (Non-Cholera)	93	0	-	-	-	-	-	-	-	-
Malaria	2,238	78	-	-	-	-	-	-	-	-
CCHF	-	-	4	0	4	0	1	0	-	-
Dengue	461	22	-	-	5	0	13	0	-	-
VH (B)	3,750	90	90	73	-	-	-	-	180	1
VH (C)	3,818	310	75	21	-	-	-	-	180	0
VH (A&E)	1	0	-	-	-	-	-	-	-	-
Covid-19	-	-	51	0	9	0	94	5	-	-
HIV	124	0	-	-	-	-	-	-	-	-
Diphtheria	-	-	-	-	-	-	1	0	-	-
Influenza A	0	0	0	0	9	0	12	0	0	0
ТВ	107	0	-	-	-	-	-	-	-	-
Syphilis	100	0	-	-	-	-	-	-	-	-
Pertussis	-	-	-	-	-	-	2	0	-	-
Typhoid	550	13	-	-	-	-	13	1	-	-
Mumps	-	-	-	-	-	-	0	0	-	-
Measles	-	-	-	-	-	-	-	-	-	-







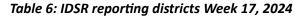




IDSR Reports Compliance

• Out OF 149 IDSR implemented districts, compliance is low from KPK. Green color showing >50% compliance while red color is <50% compliance

Provinces/Regions	Districts	Total Number of Reporting Sites	Number of Reported Sites for current week	Compliance Rate (%)
	Abbottabad	111	104	94%
	Bannu	234	130	56%
	Battagram	63	7	11%
	Buner	34	28	82%
	Bajaur	44	26	59%
	Charsadda	59	52	88%
	Chitral Upper	34	27	79%
	Chitral Lower	35	35	100%
	D.I. Khan	114	111	97%
	Dir Lower	74	74	100%
	Dir Upper	52	40	77%
	Hangu	22	20	91%
	Haripur	72	65	90%
	Karak	35	35	100%
	Khyber	64	19	30%
	Kohat	61	61	100%
	Kohistan Lower	11	11	100%
	Kohistan Upper	20	20	100%
	Kolai Palas	10	10	100%
	Lakki Marwat	70	70	100%
	Lower & Central Kurram	40	3	8%
Khyber	Upper Kurram	42	19	45%
Pakhtunkhwa	Malakand	42	35	83%
	Mansehra	136	96	71%
	Mardan	80	75	94%
	Nowshera	55	54	98%
	North Waziristan	380	0	0%
	Peshawar	151	132	87%
	Shangla	65	16	25%
	Swabi	63	58	92%
	Swat	76	73	96%
	South Waziristan	134	54	40%
	Tank	34	34	100%
	Torghar	14	14	100%
	Mohmand	86	37	43%
	SD Peshawar	5	1	20%
	SD Tank	58	6	10%
	Orakzai	68	18	26%
	Mirpur	37	37	100%
	Bhimber	20	20	100%
	Kotli	60	60	100%
	Muzaffarabad	45	44	98%
	Poonch	46	46	100%
	Haveli	39	38	97%













Azad Jammu	Bagh	40	39	98%
Kashmir	Neelum	39	39	100%
	Jhelum Vellay	29	29	100%
	Sudhnooti	27	27	100%
Islamabad Capital	ICT	21	11	52%
Territory	CDA	14	7	50%
	Gwadar	25	25	100%
	Kech	40	14	35%
	Khuzdar	20	19	95%
	Killa Abdullah	20	0	0%
	Lasbella	55	55	100%
	Pishin	62	10	16%
	Quetta	43	14	33%
	Sibi	36	35	97%
	Zhob	39	28	72%
	Jaffarabad	16	16	100%
	Naserabad	32	32	100%
	Kharan	30	30	100%
	Sherani	15	4	27%
	Kohlu	75	68	91%
	Chagi	35	27	77%
	Kalat	41	40	98%
	Harnai	17	17	100%
Balochistan	Kachhi (Bolan)	35	35	100%
	Jhal Magsi	26	26	100%
	Sohbat pur	25	25	100%
	Surab	32	32	100%
	Mastung	45	45	100%
	Loralai	33	25	76%
	Killa Saifullah	28	27	96%
	Ziarat	29	23	79%
	Duki	31	0	0%
	Nushki	32	30	94%
	Dera Bugti	45	29	64%
	Washuk	46	12	26%
	Panjgur	38	22	58%
	Awaran	23	7	30%
	Chaman	24	23	96%
	Barkhan	20	20	100%
	Hub	33	33	100%
	Musakhel	41	0	0%
	Usta Muhammad	34	33	97%
	Hunza	32	30	100%
	Nagar	20	20	100%
	Ghizer	40	40	100%
Gilgit Baltistan	Gilgit	40	40	100%
-	Diamer	62	62	100%
	Astore	54	54	100%











	Shigar	27	26	96%
	Skardu	52	52	100%
	Ganche	29	29	100%
	Kharmang	18	18	100%
	Hyderabad	73	61	84%
	Ghotki	64	64	100%
	Umerkot	43	43	100%
	Naushahro Feroze	107	62	58%
	Tharparkar	282	253	90%
	Shikarpur	60	60	100%
	Thatta	52	52	100%
	Larkana	67	67	100%
	Kamber Shadadkot	71	71	100%
	Karachi-East	23	21	91%
	Karachi-West	20	20	100%
	Karachi-Malir	37	37	100%
	Karachi-Kemari	18	9	50%
	Karachi-Central	11	10	91%
	Karachi-Korangi	18	16	89%
	Karachi-South	4	4	100%
	Sujawal	54	54	100%
	Mirpur Khas	106	104	98%
	Badin	124	122	98%
Sindh	Sukkur	63	63	100%
	Dadu	90	90	100%
	Sanghar	100	100	100%
	Jacobabad	44	44	100%
	Khairpur	169	168	99%
	Kashmore	59	59	100%
	Matiari	42	42	100%
	Jamshoro	68	68	100%
	Tando Allahyar	54	54	100%
	Tando Muhammad Khan	40	40	100%
	Shaheed Benazirabad	124	124	100%











A note from Field Activities.

Investigation and Public Health Response to the First Dengue Case in Peshawar District (April, 2024)

Dr. Anthony, Public Health Coordinator, Peshawar, KPK

Introduction

On April 25th, 2024, the first case of dengue fever was identified in Peshawar District. This report details the investigation and response measures implemented following the case detection.

Methods

Following notification of the dengue case, a field investigation was conducted to gather comprehensive information and understand the context surrounding the case. The investigation team comprised Dr. Humayun Butt, In-charge Health Facility (HF) CD-SMT-1, Community Based Vaccinator (CBV) staff, and District Health Officer (DHO) team.

Case Details

The first identified case involved a 27-yearold male resident of Ijazabad, Moh. Zulfiqar Street. This area falls under the administrative jurisdiction of Union Council (UC) SMT-1. The individual works as a general store owner within the community. The case was reported by the Community Dispensary (CD) assigned to the Ijazabad area, and a subsequent laboratory test conducted at a private facility confirmed dengue infection through a positive NS-1 antigen test.

Investigation and Response

Following the case identification, a comprehensive investigation and response strategy was implemented:

> Contact Tracing:

A thorough investigation into the patient's recent movements was conducted to identify any potential sources of exposure. Travel history revealed the patient had not traveled outside their immediate residential area, suggesting local transmission.

Environmental Assessment:

An evaluation of the surrounding environment was conducted to identify potential mosquito breeding sites. This assessment revealed poor sanitation practices and inadequate waste management, factors that can contribute to increased mosquito populations. Blocked sewer lines were also identified as a potential concern.

Larval Survey:

To determine the presence of active mosquito breeding, a house-to-house search for mosquito larvae was undertaken by trained Community Based Vaccinator (CBV) staff. Fortunately, no positive containers were identified during the survey.

> Active Case Finding:

An active search for additional symptomatic cases within the surrounding community was conducted to identify any potential secondary cases. Thankfully, no additional individuals with symptoms suggestive of dengue were detected.

Case Management:

A team led by the District Health Officer (DHO) visited the patient to assess their clinical condition. The team confirmed the patient's stable status and provided them with educational materials on dengue prevention strategies. Additionally, a bed net was distributed to the patient to further minimize mosquito exposure.

> Vector Control:

To eliminate potential mosquito breeding sites within the patient's residence, Indoor Residual Spraying (IRS) was conducted. This intervention utilizes long-lasting insecticides to kill adult mosquitoes that may be resting on walls or other surfaces.

Community Education:

Informational pamphlets containing essential knowledge about dengue prevention were distributed to residents in the surrounding area. This initiative aimed to raise awareness and empower the











community to take steps to reduce mosquito populations and the risk of further transmission.

> Specimen Collection:

Additional blood samples were collected from the patient. These samples will undergo dengue strain typing at the Public Health Reference Laboratory (PHRL) to identify the specific dengue virus serotype involved in the infection. This information is valuable for public health surveillance and potential future outbreak response efforts.

> Follow-up:

The patient will be monitored for the next two weeks to assess their clinical course and ensure full recovery.

By implementing this multifaceted response plan, health officials aimed to effectively manage the initial case, prevent further transmission, and protect the broader community from a potential dengue outbreak.

Conclusion

The prompt investigation and response measures implemented following the identification of the first dengue case aimed to control the potential spread of the disease. Continued surveillance and community engagement will be crucial in preventing a wider outbreak.

A note from Field Activities.

Measles Outbreak Investigation in District Mardan (18th- 22nd April 2024)

Source: DHIS-2 Reports https://dhis2.nih.org.pk/dhis-web-event-reports/

Introduction

Measles is a highly contagious vaccinepreventable disease caused by a paramyxovirus. An outbreak of measles was declared in district Mardan, Khyber Pakhtunkhwa, Pakistan, during Epidemiological (EPID) weeks 11 to 15 of 2024. This investigation aimed to assess the magnitude of the outbreak, identify contributing factors, and recommend control measures.

Methods

This investigation employed a cross-sectional descriptive study design to assess the measles outbreak in Mardan district. The study period spanned Epidemiological (EPID) weeks 11 to 15 of 2024, focusing on Union Councils (UC) Sikandari and Muhabbatabad within Tehsil Mardan. To identify potential cases, an active case search was conducted in 30 households surrounding each laboratoryconfirmed case. Trained personnel employed a structured questionnaire to interview household members and screen for individuals exhibiting signs and symptoms consistent with measles. Data collected during the investigation was then analyzed using Microsoft Excel software. The inclusion criteria for the study encompassed any individual meeting the established case definition for suspected measles. Conversely, anyone who developed measles symptoms outside the designated study period was excluded.

Results

An investigation into a measles outbreak in Mardan district, Pakistan, during Epidemiological (EPID) weeks 11 to 15 of 2024 revealed a total of 66 cases. This concerning number included 13 confirmed through laboratory testing, while another 11 displayed symptoms and were awaiting lab results. An additional 41 suspected cases exhibited signs consistent with measles. Notably, April 1st saw the highest number of reported cases (n=7). Although Katlang Khas reported the most suspected cases, Union Councils Muhabbatabad and Sikandari were concerning as they contained the two laboratoryconfirmed cases.

The breakdown of cases revealed a male predominance, with 43 males compared to 23 females. Infants seemed most affected, with the 1-10month age group recording the highest number of cases (17), followed closely by the 11-20-month age group (13 cases). To understand the outbreak's impact, an attack rate was calculated, revealing a value of 1.47% per 10,000 children under five or 14.7% per 100,000 within the same age group.

Interestingly, all four index cases confirmed through laboratory testing had received two doses of the measles vaccine. Despite this, active case finding efforts involving household searches surrounding each confirmed case identified no new suspected measles cases. However, a different concern arose











when routine immunization status was verified using EPI vaccination cards for 66 children under five years old. Only 46 children were found to be fully vaccinated. This highlights a potential gap in vaccine coverage, as ten children were identified as not following the recommended immunization schedule. Furthermore, five children had not received a single dose of the measles-containing vaccine.

An encouraging finding was that 53 children were nine months or older, and 43 of them had received the first dose of the measles vaccine (MCV-1). This translates to an immunity profile of 81% for the investigated Union Councils. However, this value falls short of the 95% vaccination coverage necessary to achieve herd immunity, a crucial factor in controlling measles outbreaks.

Discussion

The findings suggest ongoing measles transmission in Mardan district, with vaccination coverage below the 95% threshold required for herd immunity. Despite previous measles vaccinations in the index cases, the outbreak highlights the importance of maintaining high vaccination coverage.

Conclusion

Measles remains endemic in Mardan district. Although active case finding did not identify new cases, the low vaccination coverage necessitates immediate intervention.

Recommendations

- Intensify routine measles vaccination campaigns to ensure all individuals are immunized.
- Implement public awareness campaigns to educate communities about measles prevention.
- 3. Strengthen measles surveillance to monitor disease trends.
- 4. Collaborate with community leaders to promote vaccination acceptance.
- 5. Foster teamwork among healthcare providers, communities, and partner organizations for a coordinated response.

By implementing these recommendations, measles outbreaks can be controlled, and the health of the population can be protected.

Letter to editor

A Landmark Initiative in Punjab: Free Home Delivery of Medicine for Improved Public Health

Dr. Shaban Nadeem Manager Surveillance, CD&EPC, Punjab

The recent inauguration of a program offering free home delivery of essential medications for Hepatitis B and C (HBV/HCV), Tuberculosis (TB), and cardiac patients across the entire province of Punjab marks a significant milestone in public health advancement. This commendable step by the Punjab government, facilitated by TCS, directly addresses the critical need for convenient access to life-saving medications for a large and vulnerable population.

By delivering essential medication directly to patients' doorsteps, this program alleviates a significant burden for individuals battling chronic illnesses. This not only improves their quality of life but also fosters a more robust healthcare system. Studies have consistently shown that adherence to treatment regimens is a critical factor in managing chronic illnesses like HBV/HCV, TB, and heart disease. By eliminating logistical barriers to medication access, the program has the potential to significantly improve treatment outcomes for these patients.

Furthermore, it is laudable that Chief Minister publicly acknowledged the contributions of key figures like Health Minister Khawaja Salman Rafique, Primary and Specialized Healthcare Department (P&SHD) Secretary Ali Jan Khan, and Khawaja Imran Nazir during the launch ceremony. Their dedication and leadership were instrumental in bringing this program to fruition, and their recognition serves as a testament to the collaborative effort behind this critical initiative.

Looking towards the future, the announcement of complementary plans such as air ambulance services, mobile clinics for urban areas, a Nawaz Sharif Institute of Cardiology in Sargodha, and a state-of-the-art public cancer hospital in Lahore paints a very promising picture for the overall healthcare landscape within Punjab. These additional investments demonstrate a comprehensive vision for











improving healthcare accessibility and quality across the province.

The program's well-rounded approach to patient care is further underscored by the provision of two months' worth of medication, followed by essential follow-up measures including consultant checkups, laboratory diagnostic tests, and continued medication delivery based on the advice of a qualified physician. This ensures that patients receive not just medication but also the necessary medical oversight to optimize their treatment and overall health.

This innovative program serves as a shining example for other provinces within Pakistan to emulate. By prioritizing patient well-being and ensuring equitable access to healthcare services, the Punjab government has taken a significant step forward in advancing public health for its citizens. This initiative aligns perfectly with Chief Minister's vision for a "*Sehatmand Punjab*" (Healthy Punjab), and its success has the potential to inspire positive change across the nation.

Commentary.

A Shot at Life: Immunization and its Triumphant Role in Pakistan

Dr. Waqar Ahmed Public Health Consultant SafetyNet, NIH

Communicable diseases, once scourges of humanity, have met their match in the remarkable invention of immunization. Vaccines, the cornerstone of this life-saving strategy, have demonstrably curbed the spread of deadly infections, protecting individuals and communities alike. This commentary delves into the historical significance of immunization, explores its specific achievements in Pakistan, and underscores its continued importance in the fight against communicable diseases.

The concept of immunization dates back centuries, with practices like variolation, a precursor to smallpox vaccination, documented in ancient China and India. However, the scientific foundation for modern vaccines was laid by Edward Jenner in the 18th century with the development of the smallpox vaccine. This breakthrough paved the way for a revolution in public health, leading to the eradication of smallpox in 1980.

Pakistan inherited a fragmented immunization program following independence. However, the government made significant strides in the latter half of the 20th century, establishing the Expanded Program on Immunization (EPI) in 1978. This program, a collaboration between the World Health Organization (WHO) and UNICEF, aimed to deliver essential childhood vaccines to all children.

Pakistan's EPI program has achieved remarkable successes. Smallpox, once a leading cause of death, was eradicated from the country in 1979. Polio, a crippling and potentially fatal disease, has seen a dramatic decline, with no wild poliovirus cases reported since 2021. Additionally, routine childhood vaccinations have significantly reduced the incidence of diseases like measles, diphtheria, tetanus, and pertussis.

Beyond these triumphs, the EPI program has also made significant strides in combating maternal and neonatal tetanus (MNT). By incorporating tetanus toxoid vaccination into the routine antenatal care package, Pakistan has witnessed a dramatic decrease in MNT cases, protecting both mothers and newborns.

Furthermore, the program has embraced innovation by introducing newer vaccines into the national immunization schedule. The Hepatitis B vaccine, crucial in preventing a chronic liver infection, and the Pneumococcal Conjugate Vaccine (PCV), which protects against severe childhood pneumonia, are now part of the routine vaccination program.

However, challenges remain. Vaccine hesitancy, fueled by misinformation and cultural beliefs, can hinder program effectiveness. Ensuring equitable access to immunization across all socioeconomic groups remains a priority. Continued efforts are needed to maintain high vaccination coverage and prevent outbreaks.

Moving forward, Pakistan must embrace innovation to stay ahead of evolving infectious threats. Strengthening surveillance systems, investing











in research and development of new vaccines, and promoting evidence-based communication strategies are crucial. Collaboration with international organizations like WHO and UNICEF remains vital for technical and financial support.

The Role of Electronic Immunization Registries:

The introduction of electronic immunization registries (EIRs) offers immense potential for improving EPI program efficiency. EIRs allow for realtime monitoring of vaccination coverage, identification of unvaccinated children, and timely delivery of reminder messages to parents. This datadriven approach can significantly improve program targeting and resource allocation, ultimately leading to higher vaccination rates and a healthier population.

In conclusion, immunization has revolutionized public health by offering a powerful weapon against communicable diseases. Pakistan's EPI program has demonstrably saved countless lives, and continued dedication is essential to sustain these gains. By addressing existing challenges, embracing innovation, and utilizing tools like EIRs, Pakistan can ensure a healthier future for its citizens, free from the burden of preventable diseases.

Knowledge Hub

Public Health Education: Combating Leprosy Through Awareness

Leprosy, an ancient yet neglected tropical disease, continues to affect individuals globally. This article emphasizes the importance of public health education in raising awareness about leprosy, its epidemiology, signs and symptoms, and effective prevention and control measures.

Leprosy, caused by the bacterium Mycobacterium leprae, is a chronic infectious disease primarily affecting the peripheral nerves, skin, and mucous membranes. While entirely curable with multidrug therapy (MDT), delayed diagnosis due to lack of awareness often leads to permanent disability. Public health education plays a crucial role in empowering communities to recognize leprosy, reduce stigma, and seek timely treatment.

Epidemiology:

Leprosy remains a global public health concern, with an estimated 200,000 new cases reported annually. South-East Asia, Africa, and parts of Latin America account for the highest burden. Though the prevalence has decreased significantly since the introduction of MDT in the 1980s, achieving complete elimination requires sustained efforts.

Signs and Symptoms:

Early detection of leprosy is critical for effective treatment and preventing disability. Key signs and symptoms to be aware of include:

- Pale, painless skin lesions: These may appear as patches that are lighter than surrounding skin and have lost sensation.
- Loss of sensation: Numbness, tingling, or burning in the hands, feet, and face.
- Muscle weakness: Wasting of muscles in hands, feet, and face, leading to deformity.

Prevention and Control:

Leprosy is not highly contagious. Prolonged close contact with untreated individuals with a high bacterial load is the primary mode of transmission. Implementing the following strategies can effectively prevent and control leprosy:

- Early diagnosis and treatment: Recognizing symptoms and seeking medical attention promptly prevents transmission and disability.
- Multidrug Therapy (MDT): Freely available MDT regimens are highly effective in curing leprosy and preventing transmission.
- Contact tracing: Identifying and examining close contacts of diagnosed cases helps detect new cases early.
- Public health education: Raising awareness about leprosy, transmission, and treatment options is crucial for empowering communities and reducing stigma.

Conclusion:

Public health education is a powerful tool in the fight against leprosy. By educating communities about early detection, treatment options, and the non-contagious nature of leprosy, we can dispel stigma, encourage early diagnosis, and ultimately achieve disease elimination. Healthcare professionals, educators, and community leaders all











have a role to play in disseminating accurate information and promoting early health-seeking behavior. Together, we can create a future free from the burden of leprosy.

Key Messages:

- Leprosy is curable with early diagnosis and treatment.
- Public health education empowers communities.
- Recognizing signs and symptoms leads to timely intervention.
- Stigma associated with leprosy hinders treatment.
- Collaboration is key to achieving leprosy elimination.

Public Health Bulletin Pakistan

Pakistan's dedicated field epidemiologists are the backbone of our public health system. Your tireless work in disease investigation, outbreak response, and program evaluation directly impacts the health and well-being of millions. But your expertise can reach even further.

The Public Health Bulletin Pakistan (PHBP) offers a powerful platform to **broaden the impact** of your work. Share your experiences and insights through case studies, short reports, perspectives, or opinion pieces. By reaching fellow professionals, policymakers, and the public, you can:

- Foster collaboration: Spark discussions and ignite new ideas that shape national public health practices.
- Empower the public: Translate complex information into clear language, raising awareness about critical health issues and dispelling myths.
- Inspire the next generation: Showcase the passion and dedication that define your career, potentially
 inspiring future generations to join the fight for a healthier Pakistan.

Contributing to the PHBP isn't just about sharing knowledge, it's about refining your skills. Hone your communication and advocacy abilities by writing for a respected publication.

Visit the PHBP website (https://www.nih.org.pk/)

or

email phb@nih.org.pk for submission information.

Together, let's build a healthier future for Pakistan. Submit your work to the PHBP today!









